SOIL PROTECTION STANDARDS Best Management Practices (BMPs) February 27, 2020



	6	Land Use	Limitation Class		
		Permanent buildings/structures/hardscape Permanent travel lanes Permanent equine tracks and arenas Permanent parking and storage areas Soil movement below plow layer depth (includes stormwater basins) Improved travel lanes Improved equine tracks and arenas	Limited to 8% of the premises or 6 acres, whichever is greater Additional allowance of 5% of the premises (beyond 8%/6 acres threshold) if following BMPs; subject to 8%/6 acres if		
		Geotextiles and geomembranes Temporary structures Unimproved travel lanes Unimproved equine tracks and arenas Temporary parking and storage areas Topsoil stockpiles and compost piles Agricultural water impoundment Solar panels	No limit on activity if following BMPs; subject to 8%/6 acres if not following BMPs		
		Agricultural production (pastureland, cropland) Curtilage/lawn Woodlands Natural wetlands/streams Approved conservation practices	No Limit on Activity		



High Tunnels and Low Tunnels

No foundation

Can be anchored

Plastic cover no more than 6 mils thickness

Installed to minimize erosion



High Tunnels Not Following BMPs





Temporary Tents

- Must maintain 70% ground cover, 90% crop residue, 6 inches coarse mulch, or ground protection mats
- Less than 30 consecutive days of use
- Less than 120 total days of use
- Restoration after use (reseeding, cover crop, straw mulch, etc.)



http://www.jamaicatent.com



https://www.adirondack.net/

Movable Structures

- Use outrigger boards beneath jacks
- Less than 120 total days of use
- Restoration after use (reseeding, cover crop, straw mulch, etc.)





Septicnow.com



http://festivalandeventproduction.com/

- No floor
- Less than 250 sq ft total area
- Less than 14 ft tall
- No utility connections



Thefencemaster.net

Run-in/Turn-out Shed Garden-Type Utility Shed

- No foundation
- Less than 200 sq ft total area
- Less than 10 ft tall
- No utility connections



Permanent Structures











PARKING AND STORAGE AREA BMP CATEGORIES

	DESCRIPTION	DURATION	COVER	PUBLIC/PRIVATE	ВМР
Not Disturbance	Occasional use,	Less than 30			
	storage/staging/parking	days	>70% vegetation **	private only	
	Low intensity personal	More than 30			
	storage; tractors, RVs, trailers	days	>70% vegetation ** around equipment	private only	Weed control
Temporary	Infrequent or seasonal	Less than 30			
	parking on ag field	days	>70% vegetation **	public or private	No parking structures
		Less than 120			
		days	ground protection mats	public or private	Revegetate
	Infrequent parking in a grass	Less than 30			
	parking lot (e.g. farm fair lot)	days	>70% vegetation **	public or private	Aerate soil monthly
	Semi-regular parking on ag	More than 30			
Semi-Permanent	field (well managed veg)	days	> 70% vegetation ++	public or private	Aerate soil monthly
Seini-Feiniahent	Semi-regular parking on ag	More than 30			
	field (stressed veg)	days	< 70% vegetation ++	public or private	Grass reinforcement mesh
		More than 120			
		days	ground protection mats	public or private	Soil Testing
					Topsoil stockpile counts
	Improved parking	indefinite	stockpile topsoil, gravel to standard	public or private	towards 5%
	Intensive-use farm yard,				
	frequent parking	indefinite	0-30% vegetation	public or private	
	Intensive-use farm yard,				
Permanent	frequent parking	indefinite	gravel not to standard	public or private	
	Permanent parking/storage	indefinite	asphalt, concrete	public or private	
	Blended soil profile	indefinite	any	public or private	

^{**} or 90% crop residue or 4-6 inches coarse mulch

⁺⁺ or 4-6 inches coarse mulch

Ag. Production

 Occasionally parking agricultural vehicles in a field





Temporary Parking and Storage

- Private Use:
 - Low intensity
- Public Use:
 - ► Short duration: Less than 30 days use
 - More than 70% vegetation, or 90% crop residue, or 4-6 inches coarse mulch









Low-Intensity Cover

► More than 90% crop residue





https://www.mdpi.com/2073-4395/9/10/640/htm

▶ 4-6 inches coarse mulch



http://www.jarutter.com/

► More than 70% vegetation



Field Moisture Capacity



The Forge Garden


Temporary Parking and Storage

- Ground Protection Mats:
 - Less than 120 days of use
 - Restoration after use (reseeding, cover crop, straw mulch, etc.)









Chinahmwpe.com Northerntool.com

PARKING AND STORAGE AREA BMP CATEGORIES

	DESCRIPTION	DURATION	COVER	PUBLIC/PRIVATE	ВМР
Not Disturbance	Occasional use,	Less than 30			
	storage/staging/parking	days	>70% vegetation **	private only	
	Low intensity personal	More than 30			
	storage; tractors, RVs, trailers	days	>70% vegetation ** around equipment	private only	Weed control
Temporary	Infrequent or seasonal	Less than 30			
	parking on ag field	days	>70% vegetation **	public or private	No parking structures
		Less than 120			
		days	ground protection mats	public or private	Revegetate
	Infrequent parking in a grass	Less than 30			
	parking lot (e.g. farm fair lot)	days	>70% vegetation **	public or private	Aerate soil monthly
	Semi-regular parking on ag	More than 30			
Semi-Permanent	field (well managed veg)	days	> 70% vegetation ++	public or private	Aerate soil monthly
Seini-Feiniahent	Semi-regular parking on ag	More than 30			
	field (stressed veg)	days	< 70% vegetation ++	public or private	Grass reinforcement mesh
		More than 120			
		days	ground protection mats	public or private	Soil Testing
					Topsoil stockpile counts
	Improved parking	indefinite	stockpile topsoil, gravel to standard	public or private	towards 5%
	Intensive-use farm yard,				
	frequent parking	indefinite	0-30% vegetation	public or private	
	Intensive-use farm yard,				
Permanent	frequent parking	indefinite	gravel not to standard	public or private	
	Permanent parking/storage	indefinite	asphalt, concrete	public or private	
	Blended soil profile	indefinite	any	public or private	

^{**} or 90% crop residue or 4-6 inches coarse mulch

⁺⁺ or 4-6 inches coarse mulch

Semi-Permanent Parking and Storage

- ► More than 30 days use AND
 - More than 70% vegetation or less than 4-6 inches coarse mulch
 - Aerate monthly
 - ► Less than 70% vegetation or less than 4-6 inches coarse mulch
 - ► Grass reinforcement mesh



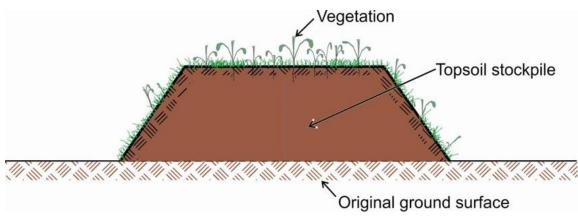







Semi-Permanent Parking and Storage

- Improved
 - Stockpile topsoil
 - Separate layers
 - ► Minimum 6 inches of 1-3 inch gravel



https://www.researchgate.net/figure/Example-of-a-vegetated-topsoil-stockpile_fig168_318967816



Vtwatershedblog.com

Permanent Parking and Farmyards







